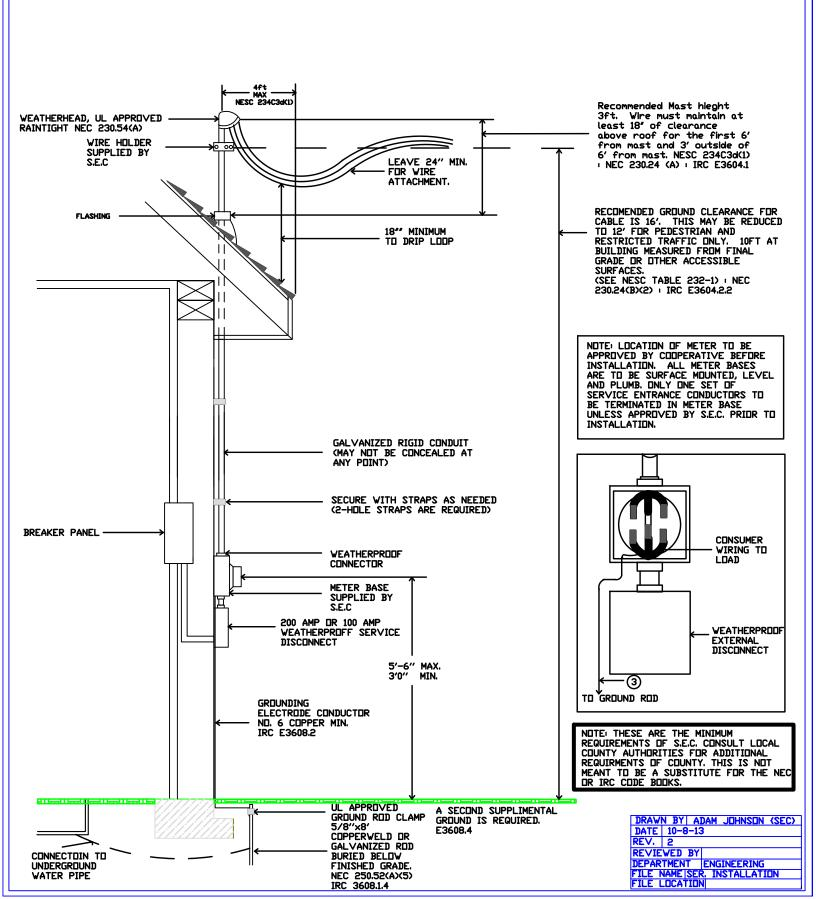
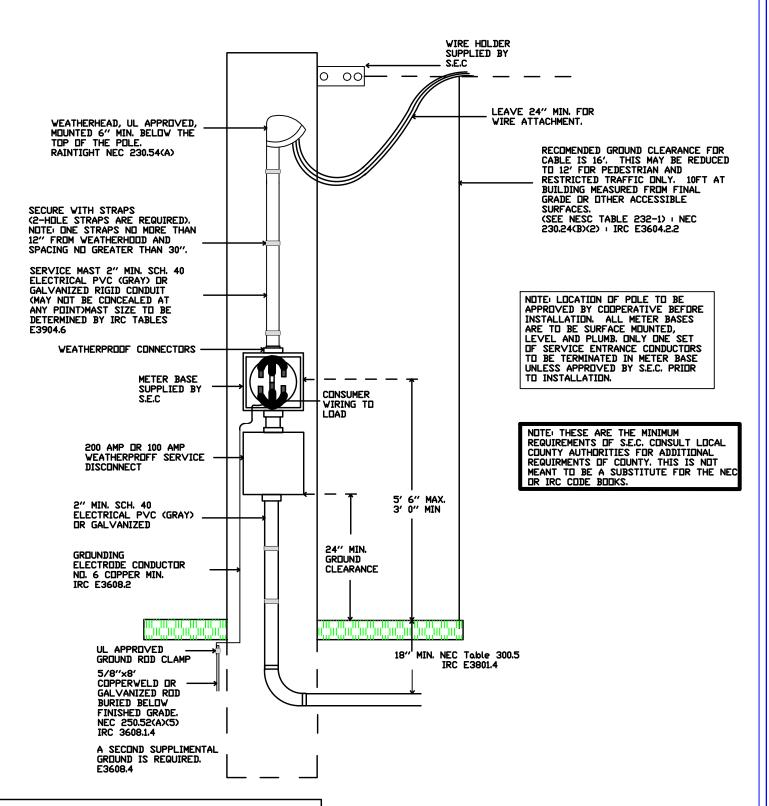
OVERHEAD SERVICE

THIS INSTALLATION MAY BE USED ON MOBILE HOMES



OVERHEAD INSTALLATION

FOR MOBILE HOMES OR OTHER FREE STANDING SERVICES

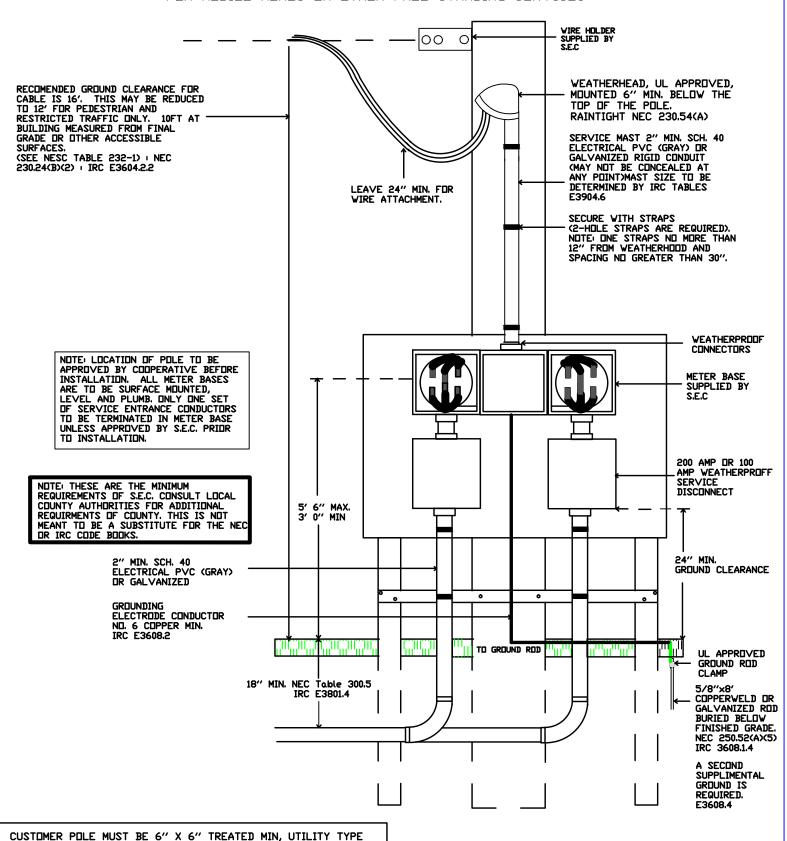


CUSTOMER POLE MUST BE 6" X 6" TREATED MIN, UTILITY TYPE POLE IS PERFERRED, SET 4" MIN. IN THE GROUND WITH A 5" MIN DIAMETER AT THE POINT OF ATTACHMENT AND ABLE TO SUPPORT A SERVICEMAN ON A LADDER. POLE HEIGHT MUST TAKE INTO CONSIDERATION THE SAG OF THE SERVICE CABLE FOR GROUND CLEARANCE, GENERALLY 1" TO 2" ADDITIONAL. MIN. POLE HEIGHT IS 12" 6" FROM FINALL GRADE

DRAWN BY ADAM JOHNSON (SEC)
DATE 10-8-13
REV. 2
REVIEWED BY DEPARTMENT ENGINEERING
FILE NAME SER. INSTALLATION
FILE LOCATION

OVERHEAD INSTALLATION

FOR MOBILE HOMES OR OTHER FREE STANDING SERVICES

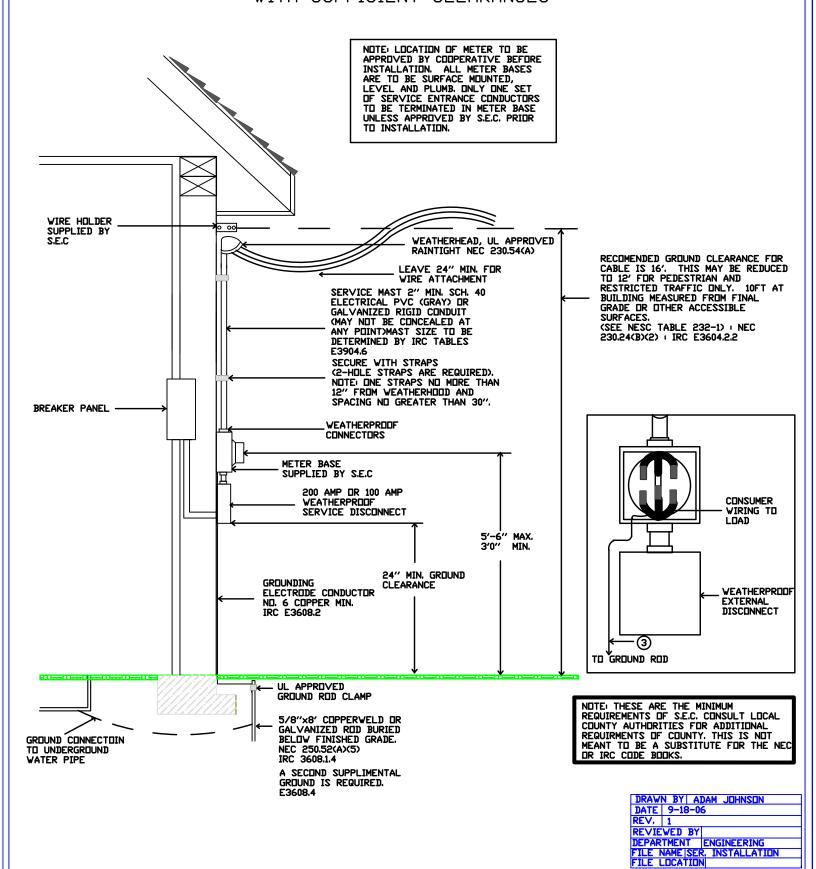


CUSTOMER POLE MUST BE 6" X 6" TREATED MIN, UTILITY TYPE POLE IS PERFERRED, SET 4' MIN. IN THE GROUND WITH A 5" MIN DIAMETER AT THE POINT OF ATTACHMENT AND ABLE TO SUPPORT A SERVICEMAN ON A LADDER. POLE HEIGHT MUST TAKE INTO CONSIDERATION THE SAG OF THE SERVICE CABLE FOR GROUND CLEARANCE, GENERALLY 1' TO 2' ADDITIONAL. MIN. POLE HEIGHT IS 12' 6" FROM FINALL GRADE

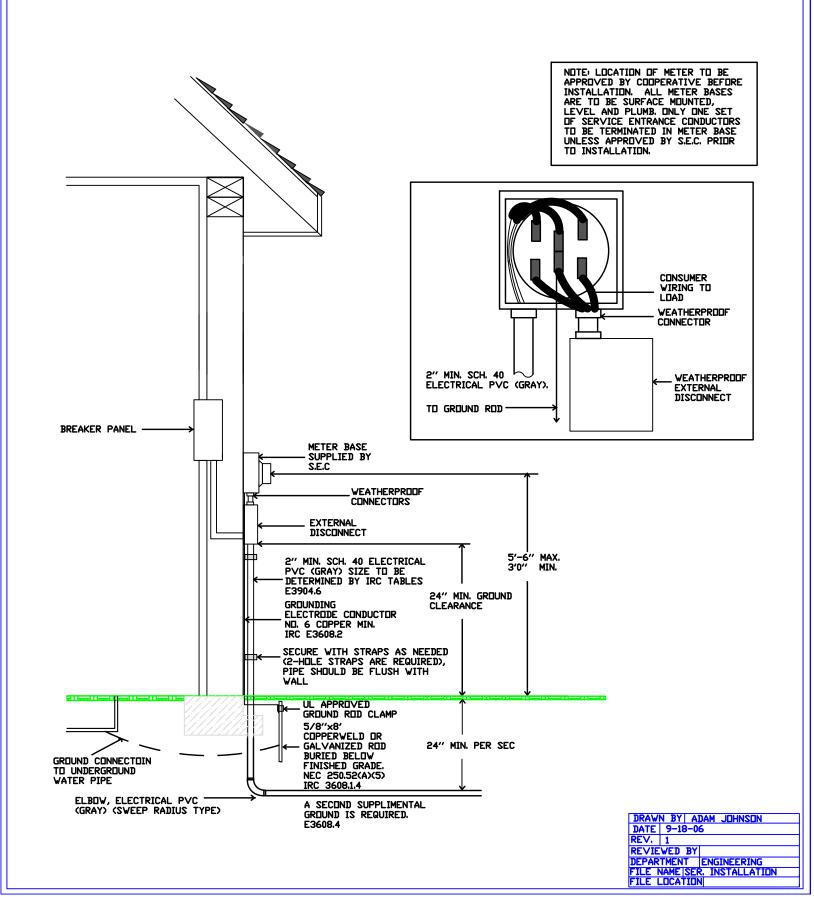
DRAWN BY ADAM JOHNSON
DATE 10-8-13
REV. 2
REVIEWED BY DEPARTMENT ENGINEERING
FILE NAME SER. INSTALLATION
FILE LOCATION

OVERHEAD SERVICE

(NO MOBILE HOMES)
METER INSTALLATION ON BUILDINGS
WITH SUFFICIENT CLEARANCES

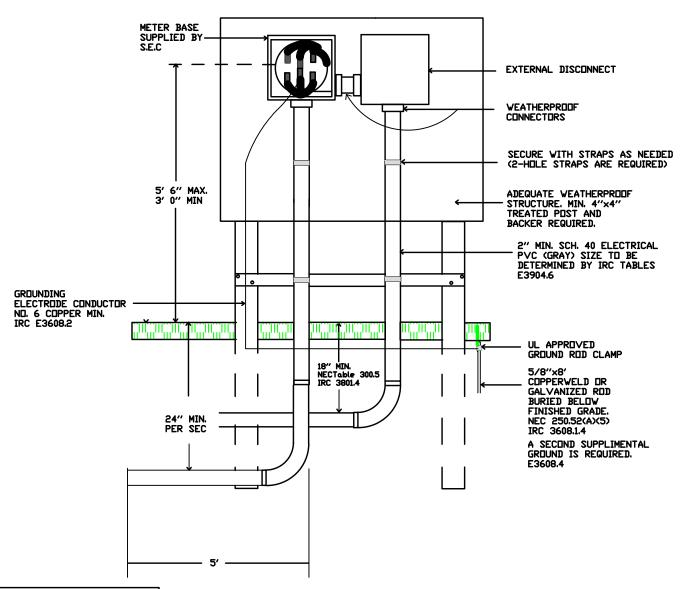


UNDERGROUND SERVICE



UNDERGROUND INSTALLATION

FOR MOBILE HOMES OR OTHER RESIDENCES

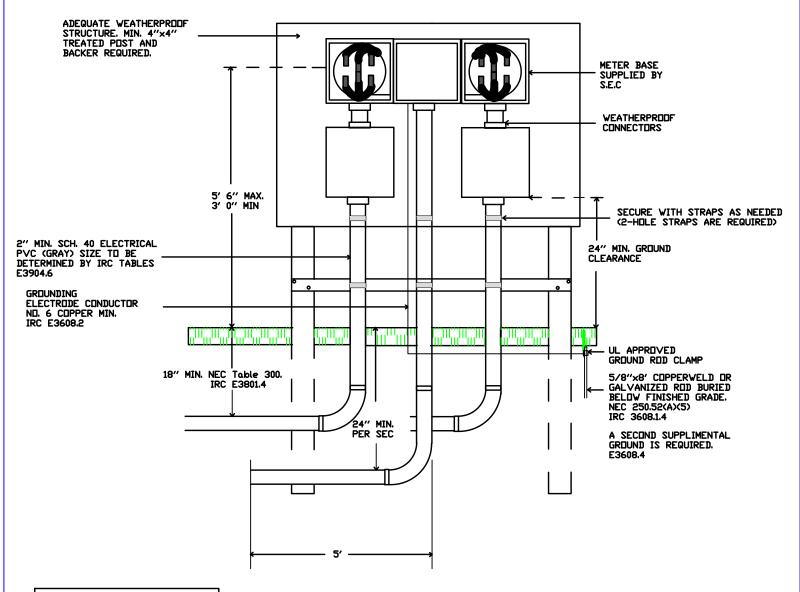


NOTE: LOCATION OF POLE TO BE APPROVED BY COOPERATIVE BEFORE INSTALLATION. ALL METER BASES ARE TO BE SURFACE MOUNTED, LEVEL AND PLUMB. ONLY ONE SET OF SERVICE ENTRANCE CONDUCTORS TO BE TERMINATED IN METER BASE UNLESS APPROVED BY S.E.C. PRIOR TO INSTALLATION.

DRAWN BY ADAM JUHNSUN
DATE 9-18-06
REV. 1
REVIEWED BY
DEPARTMENT ENGINEERING
FILE NAME SER. INSTALLATION
FILE LOCATION

UNDERGROUND INSTALLATION

FOR MOBILE HOMES OR OTHER RESIDENCES



NOTE: LOCATION OF POLE TO BE APPROVED BY COOPERATIVE BEFORE INSTALLATION. ALL METER BASES ARE TO BE SURFACE MOUNTED, LEVEL AND PLUMB. ONLY ONE SET OF SERVICE ENTRANCE CONDUCTORS TO BE TERMINATED IN METER BASE UNLESS APPROVED BY S.E.C. PRIOR TO INSTALLATION.

DRAW	N BY ADAM JOHNSON
	9-18-06
REV.	
	WED BY
DEPAR	TMENT ENGINEERING
FILE	NAME SER. INSTALLATION
FILE I	LOCATION